

# High Performance Design Can Customize To Your Environment

### **Sensor Options**

Optional dawn to dusk photocell

### Housing

Rugged die cast alluminum resists corrosion, rust, weath degradation.



#### Lens

Internal heat dissipation acrylic lens provides superior thermal management, durability and long life,

### **Mounting**

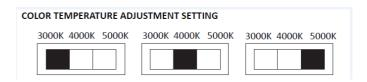
Mounts to a 3" diameter round pole using 2 3/8" tenon adapter.

## CCT Switch

CCT Switch technology can accomodate mulitple temperatures from warmest to coolest tones of white. Color temperature can be adjusted to either 3000K, 4000K or 5000K.

#### **Driver**

120-277V driver operates at 60Hz

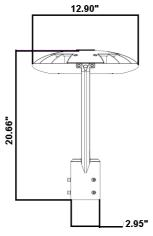


PTL Wattage Comparison	GlobaLux	Conventional HID
Parking lots, stadiums, warehouse facilities	55W 7,150 Lumens	250W



## **Ordering Information**

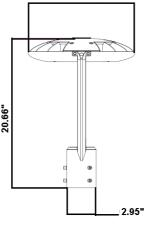
#### **Dimensions**





**PTL** Series

55W, (7,150 Lumens)









#### **Specification** Features

#### Construction

Rugged die cast aluminum housing withstands outdoor environments. Outer surface treated with durable bronze power coating to provide resistant to corrosion, rust, weathering, and or degradation. Performance engineered internal heat dissipation fins provide superior thermal management for lens life and reliability.

#### Qualifications

All luminaires are built to UL 1598 and 2108 standards, and bear appropriate UL labels. Wet location labeling is standard. Adheres to LM70, LM80, and TM21 industry standards. DesignLights Consortium® (DLC) Premium qualified product. Not all product variations listed are DLC qualified. Please visit the DLC Qualified Products List at www.designlights.org/QPL to confirm which models are qualified.

Equipped standard with fixed output, 120-277V driver operating at 60Hz. Long Life LED's, at L80 with projected life over 60,000 hours for reduced life cycle maintenance costs. Adjustable CCT at 3000K, 4000K, 5000K.

#### Installation

Easily mounts to a 3" diameter round pole using a 2 3/8" tenon adapter.

5-year Limited Warranty. See warranty documentation for more information.

Rated Life 50,000 hours **Limited Warranty 5 years** Efficacy Up to 130 LPW

Quick Ship

PTL-55-MV-830/40/50

#### **Ordering** Information

Example: PTL-55-MV-830/40/50

PTL	55	MV	8	30/40/50	Р
Series	Rated Wattage	Driver Type	CRI	Color Temp	Option
PTL LED Post Top Lantern	<b>55</b> - 55W, (7,150 Lumens)	<b>MV</b> -120-277V	8 80+ CRI	<b>30/40/50-</b> 3000/4000/5000K	P- Photocell <sup>2</sup>

Specifications and Dimensions subject to change without notice.

1 of 3 Form PTL /Rev. 03

GlobaLux Lighting, LLC. | www.globauxlighting.com | Ph: 909-591-7506 © 2019 GlobaLux Lighting LLC. All rights reserved.



# **Adders Options & Accessories**

#### **Photocell**

Adjustable dusk-to-dusk photocell automatically turns light on at dusk and off at dawn for convenience and energy savings

#### **Motions Sensors**

P - Photocell