

Date

Cat. No.

Project

Notes Type

# **Dual Optics Emergency Light**

## APPLICATIONS

**DOE™** Series

The DOE series includes two piece bright LED lamp heads. This attractive series is complemented with the ruggedness and simplicity of high impact totally universal thermoplastic ABS housing. Provides a minimum of 90 minutes of illumination for the rated wattage upon loss of AC power. Ideal for applications requiring attractive unit equipment with quick installation.

DOE Series

DOE-W

## Specification Features

### Construction

Injection molded, engineering grade 5VA flame retardant, high impact resistant thermoplastic in white or black finish.

### Qualifications

Meets UL924, NFPA 11 life safety Code, NEC, OSHA Local and State Codes. UL listed for damp locations (  $0^{\circ}\,C$  -  $40^{\circ}\,$  C ).

### Warranty

5-year Limited Warranty on all electronics and housing. Battery pro rated for 5 years.

### **Electrical**

Dual 120/277 voltage. Charge rate/power "ON" LED indicator light and push-to-test switch for mandated code compliance testing. 3.6 long-life, maintenance free, rechargeable NiCad Battery. Internal solid-state transfer switch automatically connects the internal battery to the LED lamp head for minimum 90-minute emergency illumination. Fully automatic solid-state, two-rate charger initiates battery charging to recharging a discharged battery in 24 hours.

### Installation

Universal J-Box mounting application.



Quick Ship

DOE-W

### **Ordering** Information

#### Example: DOE-W

Example: DOE 11						
DOE	W					
Series	Housing					
<b>DOE</b> Dual Head Optics Emergency Light	W - White					

Specifications and Dimensions subject to change without notice.

## Performance Summary

Input Voltage	120V/277V
Input Frequency	50/60 Hz
Rated Wattage	1.0
Rated Life	60,000 hours
L70 <sup>3</sup>	> 72,000 hours or > 45,000
Power Factor	> 0.9
THD	< 20%
Operating Temp.	0°C to 40°C

## Performance Data

Lens Type	Form Factor	Catalog No.	Rated Wattage (W)	Delivered Lumens	Efficacy (Im/W)
		DOE-W		200	100
None					

#### NOTES:

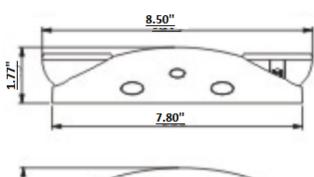
- <sup>1</sup> Made to order items. Minimum 90 day lead time. Minimum 500 order quantity.
- <sup>2</sup> Energy star listed
- <sup>4</sup> Typical color consistency. May vary or be changed.
- <sup>5</sup> L70 hours calculated based on LED package manufacturer LM80 report and ISTMT report of LED in luminaire. Stated values are for select catalog numbers. Contact manufacturer for detailed information
- <sup>6</sup> Actual performance may differ as a result of end-user environment and application. All values are design or typical values, measured under laboratory conditions at 25 °C.

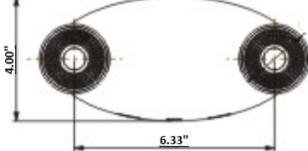


Specifications and Dimensions subject to change without notice.

### Product Dimensions



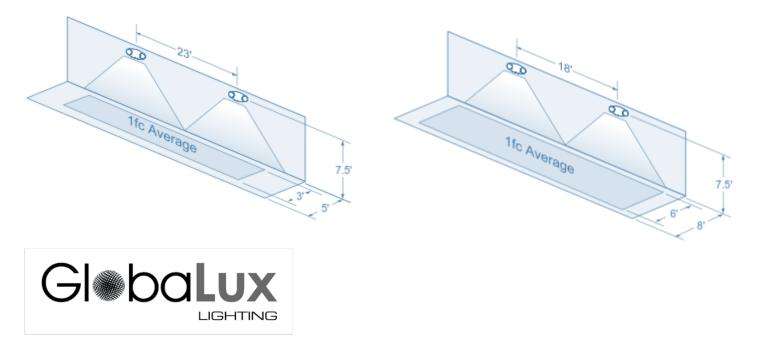




## Product Sample Photometrics

Using multiple units at a typical 7.5' mounting height with 80/50/20 reflectances on a 3' wide path of egress yields the following center-to-center spacing:

Using multiple units at a typical 7.5' mounting height with 80/50/20 reflectances on a 6' wide path of egress yields the following center-to-center spacing:



© 2019 GlobaLux Lighting, LLC. All rights reserved. For informational purposes only. Reproduction in whole or part is prohibited without prior written consent of the copyright owner. The information presented in this document does not form part of any quotation or contract, is believed to be accurate and reliable and may be changed without notice. No liability will be accepted by the publisher for any consequences of its use. GlobaLuxLighting reserves the rights make changes in specification at any time without notice.

GlobaLux Lighting LLC www.globaluxlighting.com Ph: 909-591-7506