

CCT Adjustable Vaportight LED Strip
LVTS Series



High Performance Design Can Customize To Your Environment

Battery Backup

Battery backup available for emergency egress applications.

Lens

High impact Frosted polycarbonate Lens provides uniform appearance without LED pixelation.

High Efficacy LEDs

Performance ranges up to 100 LPW. Long-life 60,000 hour LED's at L80 with projected life over 100,000 hour at L70 hours for reliable performance and minimal maintenance.

Latches

Multiple stainless steel latches.

Housing

UV stabilized injection molded, impact resistant, polycarbonate housing.

CCT Switch

CCT Switch technology can accommodate multiple color temperatures, from the warmest to the coolest tones of white. LVTS color temperature can be adjusted to either 3000K, 4000K, or 5000K.

COLOR TEMPERATURE ADJUSTMENT SETTING


3000K 4000K 5000K

3000K 4000K 5000K

3000K 4000K 5000K

Hassle-Free Mounting

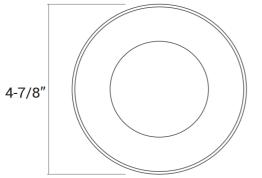
Quick mounting clips included. Suitable for suspension or surface mounting.

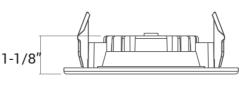




Ordering Information

Dimensions







ZDL Series

4" Housing 8W (611 Lumens)











Specification Features

Construction

Aluminum spun reflection with diffusion lens for Optimal visual comfort while providing uniform light output. Lens design and materials provide uniform appearance without pixelation.

Qualifications

All luminaires are built to UL 1598 and 2108 standards, and bear appropriate ETL labels. Wet location labeling is standard. Adheres to LM70, LM80, and TM21 industry standards. ENERGY STAR® certified product (for 3000K and 4000K only) and Title 24 qualified. Dedicated 120V Models are FCC Title 47 CFR, Part 15, Class B for residential and commercial applications. California Title 24 Compliant, JA8 Compliant, CEC Listed, State of California Energy Commission.

Warranty

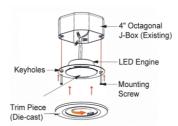
3-year Limited Warranty. See warranty documentation for more information.

Electrical

Equipped standard with 120V 10-100% dimming driver.

Installation

4" models are designed for mounting on standard octagonal junction box.



Rated Life 50,000 hours Limited Warranty 3 years Efficacy Up to 76 LPW Triac Dimming



Quick Ship

ZDL-4-8-120D-MCT-WH

Ordering Information

Example: ZDL-4-8-120D-MCT-WH

ZDL	4	8	120D	MCT	WH	
Series ZDL 4" Multi Trim Surface Downlight	Size 4-4"	Rated Wattage 4" Housing 8- 8W (611 Lumens)	Driver Type 120D-120V Dimming, Dims to 10%	Color Temp Adjustable Switch MCT- 2700/3000/ 3500/4000/ 5000K; 90+ CRI	Finish WH- White	
			Options: Order as Separate Line Item			
			Trims Trim-ZDL-BL- Black Trim Trim-ZDL-BN - Brushed Nickel Trim-ZDL-BR - Bronze	Emergency Battery Backup EML-JB-AC- 8W New Construction Battery Backup; must be installed at rough-in		

Specifications and Dimensions subject to change without notice.



Adders Options & Accessories



Fixture Mounted Occupancy, On/Off

An economical fixture mounted sensor utilizing passive infrared technology turns the fixture On/Off.



Microwave Bi-Level Sensor Fixture Mount

An IP65 and remote capable part of the Globalux family of Intelligent sensors that dims the fixture to either 10,20,30, or 50% of full light output for safety and code compliance, and automatically switches to full illumination when the space is occupied.



Integral Microwave_ Sensor, On/Off

An economical fixture mounted sensor utilizing passive infrared technology turns the fixture On/Off.



Integral Bi-Level Microwave Sensor

Part of the Globalux family of Intelligent sensors that dims the fixture to either 10,20,30, or 50% of full light output for safety and code compliance, and automatically switches to full illumination when the space is occupied.



Emergency Battery

The emergency battery back-up provides 90 minutes of power to your fixture in the event of an emergency.



High Voltage Transformers

High voltage transformers allow the fixture to receive a higher power input of 347V-480V.



Cords & Plug Option

Standard 6ft cord with custom lengths and plugs available for wiring fixture.



Fixture Whips

Armored cable fixture whips used for lighting and power distribution.

Emergency Battery Back-up

EML8 800 Lumen Emergency Battery
EML16 1600 Lumen Emergency Battery

Motions Sensors

OS Fixture Mounted Occupancy Sensor
MOS Integral Mic. Sensor On/Off
MOSB Integral Mic. Sensor Bi-Level
MOSB-FM Fixture Mounted Mic. Sensor Bi-Level

Cords, Plugs and Whips

FW3 3FT Flex 18/4 **FW4** 4FT Flex 18/4

MV 120-277V

 MVD
 120-277V; 0-10V Dimming

 HVD
 347-480V; 0-10V Dimming

 HV
 347-480V

20